Forestry 2014; **87**, 598–605, doi:10.1093/forestry/cpu021 Advance Access publication 22 May 2014

Climatic signals of tree-ring width and intra-annual density fluctuations in *Pinus pinaster* and *Pinus pinea* along a latitudinal gradient in Portugal

C. Nabais¹*, F. Campelo¹, J. Vieira¹ and P. Cherubini²

¹Centro de Ecologia Funcional (CFE), Departamento de Ciências da Vida, Faculdade de Ciências e Tecnologia, Universidade de Coimbra, Apartado 3046, 3001-401 Coimbra, Portugal ²Swiss Federal Research Institute WSL, Zürcherstrasse 111, 8903 Birmensdorf, Switzerland

*Corresponding author. Tel. +351239855244; E-mail: crnabais@bot.uc.pt

Received 22 October 2013

Tree-ring width integrates the prevailing environmental conditions during the whole growing season (annual resolution). Other wood anatomical traits, like intra-annual density fluctuations (IADFs), imprint environmental conditions within the growing season (sub-annual resolution). IADFs are anatomically characterized by latewood-like cells within earlywood or earlywood-like cells within latewood. Under climate change scenarios, it is increasingly important to understand which traits are more relevant in the adjustment of long-lived species. We established a latitudinal transect along Portugal and compared tree-ring width and the frequency of IADFs in *Pinus pinaster* growing under temperate and Mediterranean climate, and of *P. pinaster* and *P. pinea* growing under Mediterranean climate. *Pinus pinaster* growing under temperate and Mediterranean climate showed similar correlations between climate and tree-ring width, whereas *P. pinaster* and *P. pinea* under Mediterranean climate presented a different pattern of climate – growth correlations. We therefore suggest that the climate – growth response is species dependent. However, the climate – IADFs correlation was driven by site conditions and less related to the species. We propose that the correlations between climate and growth are conserved within the distribution range of a species, whereas IADFs function as a finer morphological adjustment to the environmental conditions during the growing season.

Introduction

Phenotypic plasticity plays an important role in plant fitness (Chuine, 2010) and is especially important in long-lived trees (Lupi et al., 2010; de la Mata and Zas, 2012). Long-lived trees have to cope with climatic fluctuations on a long-term basis, witnessing and recording those fluctuations in variable tree-ring width, a fingerprint of the tree's adjustment to climate conditions (Fritts, 2001). The variability of wood anatomical traits, like tree-ring width, is dependent on the vascular cambium activity that is ruled by both endogenous (genetic) and exogenous (environmental) conditions (Dufour and Morin, 2010; Hölttä et al., 2010; Rossi et al., 2012). Xylem cells present plastic traits like the lumen area and cell wall width that can be linked to functional traits like hydraulic conductivity (Tyree and Ewers, 1991; Anfodillo et al., 2012), and physical traits like wood density (Rathgeber et al., 2006). Wood density changes from earlywood (less dense) to latewood (denser) but also at finer spatial scales, named intra-annual density fluctuations (IADFs), with latewood-like cells within earlywood or earlywood-like cells within latewood (Fritts, 2001). IADFs are induced by environmental conditions during the growing season that modify cambial activity and therefore can give climatic information with intra-annual resolution (Campelo et al., 2007, 2013; de Micco et al., 2007; Rozas et al., 2011; Novak et al., 2013). If these anatomical traits change across the geographic and climatic range of a species, then they can be seen as important morphological adjustments to climate change conditions (Mäkinen *et al.*, 2002; Fonti *et al.*, 2010; Huang *et al.*, 2010). Previous studies showed that the frequency of IADFs is dependent on genetics, tree-age, tree-ring width, length of the growing season and environmental conditions (Rigling *et al.*, 2001; Wimmer 2002; Campelo *et al.*, 2007, 2013; Novak *et al.*, 2013), making difficult the comparison among different sites and species. Nonetheless a broader geographical network of IADFs would give valuable information on the variability of climatic conditions within the growing season and the relative contribution of each factor for the formation of IADFs.

Current climatic scenarios predict that by the end of this century, the Mediterranean basin will suffer a decrease of 10-20 per cent in annual precipitation, together with an increase of $3-3.5^{\circ}$ C in the mean annual temperature, associated with more frequent and severe drought periods (IPCC, 2007). Within this framework, it is essential to understand how wood anatomical traits change along climatic gradients and/or among different species (Villar-Salvador *et al.*, 1997; Miyamoto *et al.*, 2010).

To understand how climate and/or tree species affect wood traits, we have compared tree-ring width and IADF formation in *Pinus pinaster* under temperate and Mediterranean climate, and

Downloaded from https://academic.oup.com/forestry/article/87/4/598/2756081 by guest on 19 April 2024

Institute of

Chartered Foresters

[©] Institute of Chartered Foresters, 2014. All rights reserved. For Permissions, please e-mail: journals.permissions@oup.com.

in P. pinaster and P. pinea under Mediterranean climate. Pinus pinaster and P. pinea arow under drought-prone conditions of the Mediterranean basin and can be found on sandy soils, with low water-holding capacity. Pinus pinaster has a small geographical range, in the western Mediterranean basin, and it grows under contrasting water availabilities, from oceanic to arid conditions (Correia et al., 2008; Corcuera et al., 2010; de la Mata et al., 2012) being used as a model species to study the molecular response to drought stress (Perdiquero et al., 2013). It is considered a drought-avoiding species showing sensitive stomata and fast osmotic adjustment in response to water stress (Nauven-Quevrens et al., 2002). Pinus pinea shows a wider distribution, all around the Mediterranean basin, and although it presents a low level of genetic diversity (Vendramin et al., 2008), it has a high level of plasticity (Mutke et al., 2005). It is a more thermophilic and xerophytic species and is usually found on poorer soils (Barbéro et al., 1998).

The specific objectives of the study are to identify and compare the climatic variables that most strongly correlate with (1) tree-ring width and IADFs of P. pinaster growing under temperate and Mediterranean climate and (2) with P. pinaster and P. pinea growing under Mediterranean climate and (3) to determine whether the

180

climatic signal of tree-ring width and IADFs are species-specific and/or related to the climatic conditions.

Materials and methods

Study areas

The study areas are located in Portugal along a latitudinal gradient ranging from Caldas do Gerês (42°N 8°W), Leiria (40°N 8°W), closer to the Atlantic coast of Portugal, and Mértola (38°N 7°W), in the inner part of Portugal (Figure 1). The altitude in Caldas do Gerês is \sim 1500 m, in Leiria is \sim 200 m and in Mértola is ~400 m a.s.l.

The monthly average mean air temperature and total precipitation from 1940 to 2006 were obtained from the nearest $0.5^{\circ} \times 0.5^{\circ}$ grid point at http://climexp.knmi.nl/. The climate is temperate-like in Caldas do Gerês, with a mean annual temperature of 11°C and 1235 mm of annual precipitation, and Mediterranean-like in Leiria and Mértola, with a mean annual temperature of 15 and 17°C, and 912 and 592 mm of annual precipitation, respectively (Figure 1). The length and intensity of the dry period increases with decreasing latitude, as observed in the climatic diagrams (Figure 1). The different climatic conditions were reflected in the type of vegetation, Mediterranean-like in the southern latitude (40 and 38°N), dominated by evergreen trees, and temperate-like vegetation in the northern latitude (42°N), dominated by deciduous trees.

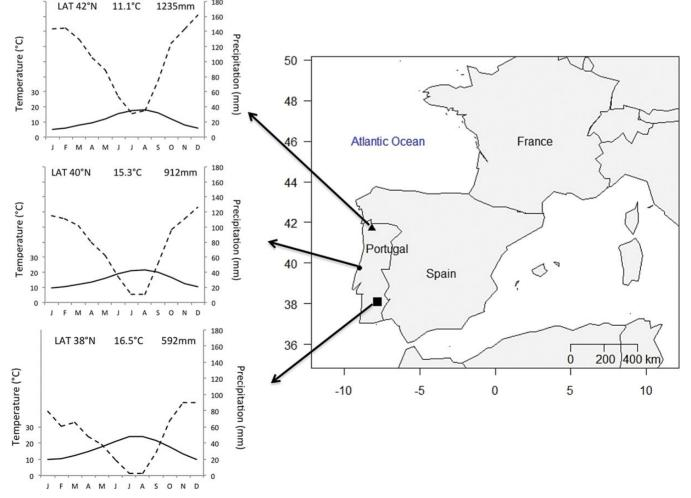


Figure 1 Location of the three sampling sites and the correspondent climatic diagram.

Sampling and chronology construction

The areas at 42 and 40°N were pure stands of *P. pinaster* under different macroclimatic conditions, temperate and Mediterranean, respectively. Although we have screened for populations of *P. pinaster* at 38°N, they were too young (<40 years old), making the comparison with northern populations unsuitable. The area at 38°N was a pure stand of *P. pinea*.

In Caldas do Gerês (42°N) and Leiria (40°N), 18 and 22 trees of P. pinaster were cored in 2007 and 2006, respectively, and in Mértola (38°N), 17 trees of P. pinea were cored in 2002. Two cores were taken from each tree, at breast height, with an increment borer (0.5 cm in diameter), in the north-south direction. Afterwards, the cores were air-dried, mounted on a wooden support and sanded with progressive finer sand paper to highlight tree-ring patterns. Tree-rings were visually cross-dated using standard dendrochronological techniques (Stokes and Smiley, 1996). Tree-ring width was measured to the nearest 0.01 mm using a linear table. LINTAB (FrankRinn S.A., Heidelberg, Germany) and the program TSAP Win (Rinn, 2003). The cross-dating accuracy was then checked using the program COFECHA (Holmes, 1983). None of the trees showed correlations with the master chronology <0.3, thus were all used for further analysis. To remove age-related growth trends and competition, a two-step detrending was applied to each individual series, using the packages 'dplR' (Bunn, 2008) and 'detrendeR' (Campelo et al., 2012) of the R freeware program (http:// www.cran.r-project.org). In the first step, a negative exponential or a straight line with slope ≤ 0 was fitted to each individual ring-width series. In the second step, a smoothing cubic spline curve with a 50 per cent frequency cut-off and response period of 60 years was fitted to the dimensionless series. To remove the previous year effect, an autoregressive model was fitted to the standardized indices. Finally, to reduce the influence of isolated outlier values, a biweight robust estimate of the mean was applied and a residual chronology obtained. The descriptive statistics to compare the residual chronologies along the latitudinal gradient are shown in Table 1. The mean sensitivity is a measure of the year-to-year variability in width of consecutive tree-rings, the first-order autocorrelation is a measure of the year-to-year growth similarity, the expressed population signal (EPS) is a measure of the statistical quality of the mean residual chronology as compared with an infinitely replicated chronology and the mean between-trees correlation (rbt) is a measure of the similarity in growth among trees.

Intra-annual density fluctuations

Intra-annual density fluctuations in *P. pinaster* and *P. pinea* are easily distinguishable from annual tree-ring boundaries by the gradual transition in cell size and wall thickness at the outer borders of these anatomical structures (Campelo *et al.*, 2007). The IADFs were classified based on the radial position within the tree-ring: Type E with latewood-like cells within the earlywood and Type L with earlywood-like cells within the latewood (Campelo *et al.*, 2007). The visual identification of IADFs was made on correctly dated cores, using a stereomicroscope (magnification up to 25×). Because of the variability of IADF occurrence throughout the stem, an IADF in a given ring was only considered if present in both cores. The relative frequency of IADFs was calculated as $F = n_i/N$, where n_i is the number of trees showing an IADF on both cores in the year *i* and *N* is the number of trees in that year. To correct the bias generated by the changing sample depth over time, a stabilized IADF frequency was calculated as $F_{stab} = F \times n^{0.5}$ (Osborn *et al.*, 1997).

Tree-ring width, intra-annual density fluctuations and climate

The reliable period of the chronologies was considered when EPS values were >0.85, a threshold widely used in dendrochronological analysis (Wigley *et al.*, 1984). Thus, the reliable common period to compare all populations was from 1940 to 2002. The climate-growth relationships were estimated for that period, using monthly mean temperatures and total precipitation values as climatic predictors, and the residual index chronologies, or stabilized IADF frequencies, as the dependent variables. Spearman's correlation coefficients between tree-ring width, or the chronologies of the stabilized IADF frequencies, and the climate parameters (temperature and precipitation) were analysed from October of the previous year to November of the current year.

Results

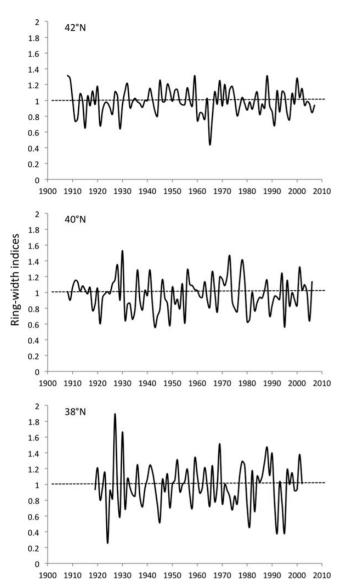
Chronologies and general statistics

The length of the chronologies varied from 101 to 131 years (Table 1). Comparing the three chronologies, values of mean sensitivity were higher for *P. pinaster* at 40°N, although the standard

 Table 1
 Descriptive statistics of Pinus pinaster and P. pinea chronologies along a latitudinal gradient from 42 to 38°N in Portugal

Species	Pinus pinaster		P. pinea
Latitude	42°N	40°N	38°N
Chronology length (years)	1907-2007 (101)	1876-2006 (131)	1896-2003 (107)
Number of trees (cores)	18 (36)	22 (44)	17 (34)
Mean ring width (mm)	2.60	2.17	3.36
Median ring width (mm)	2.39	1.81	2.83
Mean sensitivity	0.27	0.30	0.27
Standard deviation (mm)	1.22	1.54	1.97
First-order autocorrelation			
Raw series	0.70	0.76	0.72
Residual series	0.03	0.02	0.03
Mean LW/EW	0.57	0.57	0.41
Common interval analysis for the peri	od 1940-2002		
Number of trees (cores)	18 (36)	22 (44)	13 (23)
EPS	0.91	0.94	0.88
rbt	0.29	0.31	0.32

LW, latewood; EW, earlywood; EPS, expressed population signal; rbt, mean between-trees correlation.





deviation was higher for *P. pinea* at 38°N (Table 1). The first-order autocorrelation of the raw series was higher for *P. pinaster* at 40°N, and the ratio of latewood/earlywood was higher for *P. pinaster* at 42 and 40°N (Table 1). The EPS value for the common interval of analysis to compare the three chronologies was higher than the critical value of 0.85 proposed by Wigley *et al.* (1984), suggesting a strong common climate signal in the chronologies. The *r*bt value was higher for *P. pinea* at 38°N (Table 1). The annual variability in ring-width indices of the residual chronologies increased with decreasing latitude (Figure 2).

Tree-ring width and climate

Along the latitudinal gradient, tree-ring width of *P. pinaster* and *P. pinea* showed a common positive correlation with January and February precipitation (Figure 3). Concerning only the species *P. pinaster*, tree-ring width and climate correlations were quite

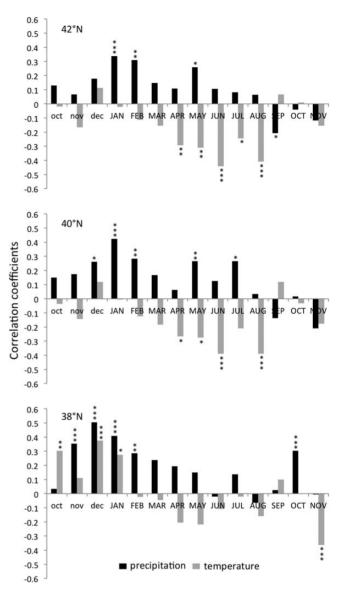


Figure 3 Correlation between tree-ring width residual chronologies and monthly climatic data along the latitudinal gradient. One, two or three asterisks indicate that correlations are significant at the 95, 99 and 99.9 % levels, respectively.

similar at 42 and 40°N (Figure 3). Growth was positively correlated with winter (January and February) and spring (May) precipitation and negatively correlated with spring (April and May) and summer (June and August) temperatures. At 38°N, tree-ring width of *P. pinea* was positively correlated with autumn/winter precipitation (previous November and December, January and February) and temperature (previous October, December and January) (Figure 3). It also showed a positive correlation with the precipitation of October and a negative one with the temperature of November.

Intra-annual density fluctuations and climate

Most of the IADFs found in *P. pinaster* and *P. pinea* were located in the latewood, characterized by earlywood-like cells within

Species	P. pinaster	P. pinaster				P. pinea	
Latitude	42°N	42°N		40°N		38°N	
Latewood IADFs (%)	Tree 50.4	Both cores 34.2	Tree 27.8	Both cores 16.9	Tree 37.5	Both cores 28.9	

Table 2 Stabilized latewood IADF frequency of Pinus pinaster and P. pinea along a latitudinal gradient from 42 to 38°N in Portugal

latewood. IADFs were more frequent at latitude $42^\circ N$ followed by $38^\circ N$ and $40^\circ N$ (Table 2).

IADFs of *P. pinaster* at 42°N showed a positive correlation with the temperature of June and August (Figure 4). IADFs of *P. pinaster* at 40°N showed a negative correlation with the precipitation of January and March, and a positive correlation with precipitation in September and October and with the temperature of November and December (Figure 4). IADFs of *P. pinea* at 38°N showed a strong positive correlation with precipitation in September and October (Figure 4).

Discussion

Our results showed that the climate – growth correlation patterns are species-specific and conserved within a range of climatic conditions. On the contrary, the climate – IADFs correlation patterns are less species-specific and more dependent on the growing conditions. IADFs constitute a plastic response and reveal an anatomical adjustment of tracheids to the prevalent environmental conditions at shorter time-scales. The plasticity of IADFs can be important in the adjustment of trees to climate change conditions in the Mediterranean. Our data contribute to elucidate the main climatic drivers of tree growth for *P. pinaster* and *P. pinea* and the factors determining the formation of IADFs.

Pinus pinaster under temperate and Mediterranean climate

The climate-growth correlations of *P. pinaster* showed a similar pattern along the latitudinal gradient, with a positive correlation with precipitation in January, February and May, and a negative correlation with June and August temperature. Precipitation in winter is important to recharge the soils and aquifers before the onset of the growing season, reinforced afterwards by spring precipitation, during the peak of the growing season. The strong negative correlations with June and August temperatures might be indirectly connected with the closure of stomata to reduce excessive transpiration and the consequent reduction in photosynthetic capacity and growth. This reinforces the idea that *P. pinaster* is a drought-avoiding species (Nguyen-Queyrens *et al.*, 2002).

The similar climate-growth correlation pattern under different macroclimatic conditions (temperate and Mediterranean) suggests a species-specific response to climate. Rigling *et al.* (2001) also observed similar climate-growth correlation patterns of *P. sylvestris* under different climatic zones and soil substrates. This is consistent with large-scale-spatial studies of tree species within their natural distribution (Cook and Cole, 1991; Frank and Esper, 2005). Nonetheless, the climatic differences between the temperate and Mediterranean sites might not be big enough to induce a distinct climate-growth response in *P. pinaster* (Alía

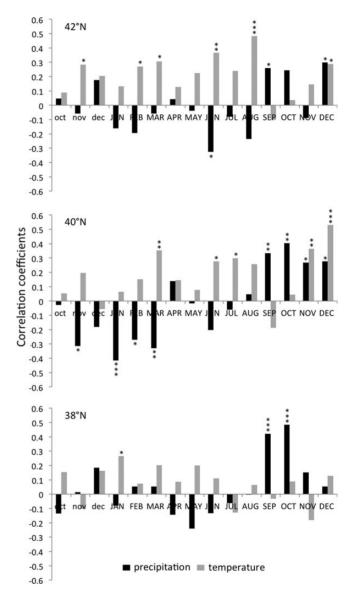


Figure 4 Spearman rank-order correlation between the master chronology of standardized frequency of IADFs and monthly climatic data along the latitudinal gradient. One, two or three asterisks indicate that correlations are significant at the 95, 99 and 99.9 % levels, respectively.

et al., 1997; Correia *et al.*, 2008; Corcuera *et al.*, 2010). Thus, a broader geographical database including more populations of *P. pinaster* under contrasting climatic conditions is needed to reveal if the growth responses to climate is species-specific.

Most of the IADFs found in *P. pinaster* were located in latewood. IADFs are anatomically characterized by changes in the wall/ lumen ratio of the tracheids and are the result of changes in environmental conditions (Wimmer *et al.*, 2000; Rigling *et al.*, 2002). Differences in the morphology of the xylem cells are ultimately dependent on cambial activity, which in turn is highly dependent on the tree water status during the growing season (Larson, 1994; Rozenberg *et al.*, 2002). The shift from early- to latewood is closely related to the availability of soil moisture and triggered by drought stress (Domec and Gartner, 2002). Latewood formation involves a limited radial expansion and an increase in wall thickening of the cambial derivatives (Uggla *et al.*, 2001). An increase in soil moisture later in the season promotes radial expansion of tracheids and a decrease in cell wall deposition resulting in the formation of earlywoodlike cells within latewood (Denne, 1974; Uggla *et al.*, 2001).

The correlation pattern of IADFs and climate was different for P. pinaster growing under temperate or Mediterranean climate. Latewood IADFs of P. pinaster growing under temperate climate were positively correlated with summer temperature, whereas under Mediterranean climate, latewood IADFs were positively correlated with autumn precipitation and autumn/winter temperature. Experiments performed on several conifers to test the effect of temperature on tracheid development showed that tracheid wall thickness decreased and tracheid lumen area increased with increasing temperature (Denne, 1971). However, if high temperatures are associated with low soil moisture, latewood-like cells are produced (Domec and Gartner, 2002). This could explain the different triggering climatic factors in the formation of latewood IADFs of *P. pinaster* under temperate and Mediterranean climate. Under temperate climate, there is no prominent dry season and thus the high summer temperatures have the effect of decreasing tracheid cell wall thickness and increasing tracheid lumen area, as described in the literature (e.g. Vaganov et al., 2006). However, under Mediterranean climate, latewood IADFs are only produced if autumn precipitation is enough to alleviate water deficit after the summer drought (de Luis et al., 2011; Novak et al., 2013), reinforced afterwards by the effect of above average autumn/winter temperatures on tracheid development.

Pinus pinaster and P. pinea under Mediterranean climate

Pinus pinaster and *P. pinea* presented a different pattern of climate-growth correlations under similar macroclimatic conditions suggesting that the climate-growth response is influenced by the species. A similar result was obtained by de Luis *et al.*, (2009) who studied *P. halepensis* and *P. pinea* growing under Mediterranean climate. However, we must take into account that in our study, *P. pinaster* and *P. pinea* were not growing exactly under the same climatic conditions, which limits the interpretation on the relative contribution of genetics and environment on tree-growth response.

Tree-ring growth of *P. pinea* and *P. pinaster* showed a common positive correlation with winter precipitation, and *P. pinaster* growth was also correlated with spring precipitation. *Pinus pinea* showed a strong positive correlation with winter temperature and we hypothesize that *P. pinea* in the southernmost latitude starts the growing season earlier. A study with poplar showed that cumulative high temperatures from late winter to early spring induced an early start of cambial cell division, xylem differentiation and an extended growth period (Begum, 2008). Tree-ring width of *P. pinaster* under Mediterranean climate showed a negative correlation with summer temperatures whereas there were no correlations for *P. pinea*. These results suggest that *P. pinaster* can grow during summer whereas *P. pinea* enters a quiescent stage. Probably, in the southernmost latitude, the summer is too dry to maintain cambial activity and xylem cells differentiation (Campelo *et al.*, 2007, 2009).

Tree-ring width of *P. pinea* showed a positive correlation with precipitation in October suggesting a second growth period after the summer pause (Campelo *et al.*, 2007), a signal not present in *P. pinaster. Pinus halepensis* growing in Spain under Mediterranean climate showed two major growth phases, one in spring and another in autumn, with low or no cambial activity during summer (de Luis *et al.*, 2007; Camarero *et al.*, 2009; Novak *et al.*, 2013). This was also observed in other Mediterranean species like *Arbutus unedo* (Battipaglia *et al.*, 2010) and *Erica arborea* (Battipaglia *et al.*, 2014). Precipitation after the summer drought can resume cambial activity with the formation of new cells and/or cambial derivatives that did not complete their differentiation before the summer can now become more turgid, increasing the tree-ring width (Vieira *et al.*, 2013).

The strong negative correlation of tree-ring width of *P. pinea* and temperature in November is not so straightforward to explain. High temperatures increase plant respiration, and if this is associated with a lower photosynthetic capacity due to a reduction of the day-length in late autumn, the available carbohydrates for growth diminish (Denne, 1974; Dodd and Fox, 1990) reducing tree-ring width.

Latewood IADFs of both *P. pinea* and *P. pinaster* growing under Mediterranean climate were positively correlated with autumn precipitation. High precipitation in autumn can increase the turgor pressure of tracheids that are still under differentiation, increasing their radial expansion and producing earlywood-like cells (Campelo *et al.*, 2007; Vieira *et al.*, 2010, 2013).

Under Mediterranean climate, there was a negative correlation between *P. pinaster* latewood IADFs and the precipitation from previous winter and current spring, a signal neither present in *P. pinaster* under temperate climate nor in *P. pinea* under Mediterranean climate. Low precipitation in winter and spring can affect photosynthesis and the production of new cells by the vascular cambium, ultimately translated in a reduction of tree growth (Körner, 2003). Additionally, cell wall thickening of latewood cells is an expensive and long-lasting process of carbon deposition (Deslauriers *et al.*, 2003). However, it is a lower priority carbon sink, in relation to respiration, root growth and storage (Oribe *et al.*, 2003; Polak *et al.*, 2006; Deslauriers *et al.*, 2009). We suggest that if low precipitation in winter and spring can significantly reduce carbon acquisition, cell wall deposition in latewood tracheids might not be completed, resembling earlywood-like cells.

Species vs. climate: some final remarks

Our results indicate that the tree-ring growth responses to climate are species-specific. Thus, within the geographical distribution range of a species, which encompasses a certain range of climatic conditions, the correlations between climate and growth are conserved. On the contrary, the climatic parameters that control the formation of IADFs are site-dependent, and not so much dependent on the species. In this sense, IADFs represent an important plastic trait of the adjustment of trees to the variability of environmental conditions within the growing season. In our sites, most of the IADFs were located in the latewood for both species, indicating good environmental conditions after the summer drought (Rigling *et al.*, 2001; Campelo *et al.*, 2007). Early-wood-IADFs indicate stressful conditions during the spring growth (Battipaglia *et al.*, 2010) but were quite rare in our samples. In regions with a long growing season, like the Mediterranean, a broader geographical network of IADFs chronologies would give valuable information to reconstruct the variability of climatic conditions within the growing season.

Under the scope of climate change, it is foreseen an increase in temperature and frequency of extreme events for Portugal (Ramos et al., 2011). According to our results, a higher temperature in winter might induce an earlier start of the growing season benefiting *P. pinea*. Higher temperatures in spring and summer can increase evapotranspiration and thus water stress with a negative effect in *P. pinaster*. IADFs can be in the forefront of the adjustment of trees to climatic changes. If spring becomes more stressful in the Mediterranean, then an increase in the frequency of earlywood-IADFs would be expected. More studies are necessary to quantify the adaptive value of IADFs, namely their effect on the hydraulic adjustment of trees to the availability of water (De Micco et al., 2007, 2012; Battipaglia et al., 2014).

Funding

This study was supported by the Fundação para a Ciência e a Tecnologia (FCT), Ministério da Educação e Ciência co-financed by Compete, through the project POCI/CLI/58680/2004 and the project PTDC/AAC-AMB/ 111675/2009. J.V. and F.C. were supported by a PhD Grant (SFRH/BD/ 48089/2008) and a postdoctoral research grant (SFRH/BPD/47822/2008), respectively, both grants from FCT with funds from POPH (Portuguese Operational Human Potential Program) and QREN Portugal (Portuguese National Strategic Reference Framework). This research is linked to activities conducted within the COST FP1106 'STREESS' network.

Conflict of interest statement

None declared.

References

Alía, R., Moro, J. and Denis, J.B. 1997 Performance of *Pinus pinaster* provenances in Spain: interpretation of the genotype by environment interaction. *Can. J. For. Res.* **27**, 1548–1559.

Anfodillo, T., Deslauriers, A., Menardi, R., Tedoldi, L., Petit, G. and Rossi, S. 2012 Widening of xylem conduits in a conifer tree depends on the longer time cell expansion downwards along the stem. *J. Exp. Bot.* **63**, 837–845.

Barbéro, M., Loisel, R., Quézel, P., Richardson, D.M. and Romance, F. 1998 Pines in the Mediterranean basin. In *Ecology and Biogeography of Pines*. Richardson, D.M. (ed). Cambridge University Press, pp. 450–473.

Battipaglia, G., De Micco, V., Brand, W.A., Linke, P., Aronne, G., Saurer, M. and Cherubini, P. 2010 Variations of vessel diameter and δ^{13} C in false rings of *Arbutus unedo* L. reflect different environmental conditions. *New Phytol.* **188**, 1099–1112.

Battipaglia, G., De Micco, V., Brand, W.A., Saurer, M., Aronne, G., Linke, P. and Cherubini, P. 2014 Drought impact on water use efficiency and intra-annual density fluctuations in *Erica arborea* on Elba (Italy). *Plant Cell Environ.* **37**, 382–391.

Begum, S., Nakaba, S., Bayramzadeh, V., Oribe, Y., Kubo, T. and Funada, R. 2008 Temperature responses of cambial reactivation and xylem

differentiation in hybrid poplar (*Populus sieboldii x P.* grandidentata) under natural conditions. *Tree Physiol.* **28**, 1813–1819.

Bunn, A. 2008 A dendrochronology program library in R (dplR). Dendrochronologia ${\bf 26},$ 115–124.

Camarero, J.J., Olano, J.M. and Parras, A. 2009 Plastic bimodal xylogenesis in conifers from continental Mediterranean climates. *New Phytol.* **185**, 471–480.

Campelo, F., Nabais, C., Freitas, H. and Gutierrez, E. 2007 Climatic significance of tree-ring width and intra-annual density fluctuations in *Pinus pinea* from a dry Mediterranean area in Portugal. *Ann. For. Sci.* **64**, 229–238.

Campelo, F., Nabais, C., García-González, I., Cherubini, P., Gutiérrez, E. and Freitas, H. 2009 Dendrochronology of *Quercus ilex* L. and its potential use for climate reconstruction in the Mediterranean region. *Can. J. For. Res.* **39**, 2486–2493.

Campelo, F., García-González, I. and Nabais, C. 2012 detrendeR – a graphical user interface to process and visualize tree-ring data using R. *Dendrochronologia* **30**, 57–60.

Campelo, F., Vieira, J. and Nabais, C. 2013 Tree-ring growth and intra-annual density fluctuations of *Pinus pinaster* responses to climate: does size matter? *Trees* **27**, 763–772.

Chuine, I. 2010 Why does phenology drive species distribution? *Phil. Trans. R. Soc. B* **365**, 3149–3160.

Cook, E.R. and Cole, J. 1991 On predicting the response of forests in eastern North America to future climatic change. *Climat. Change* **19**, 271–282.

Corcuera, L., Gil-Pelegrin, E. and Notivol, E. 2010 Phenotypic plasticity in *Pinus pinaster* δ^{13} C: environment modulates genetic variation. *Ann. For. Sci.* **67**, 812–822.

Correia, I., Almeida, M.H., Aguiar, A., Alía, R., David, T.S. and Pereira, J.S. 2008 Variations in growth, survival and carbon isotope composition (δ^{13} C) among *Pinus pinaster* populations of different geographic origins. *Tree Physiol.* **28**, 1545–1552.

De la Mata, R., Voltas, J. and Zas, R. 2012 Phenotypic plasticity and climatic adaptation in an Atlantic maritime pine breeding population. *Ann. For. Sci.* **69**, 477–487.

De Luis, M., Gričar, J., Čufar, K. and Raventós, J. 2007 Seasonal dynamics of wood formation in *Pinus halepensis* from dry and semi-arid ecosystems in Spain. *IAWA J* **28**, 389–404.

De Luis, M., Novak, K., Čufar, K. and Raventós, J. 2009 Size mediated climate-growth relationships in *Pinus halepensis* and *Pinus pinea*. *Trees* **23**, 1065–1073.

De Luis, M., Novak, K., Raventós, J., Gričar, J., Prislan, P. and Čufar, K. 2011 Climate factors promoting intra-annual density fluctuations in Aleppo pine (*Pinus halepensis*) from semiarid sites. *Dendrochronologia* **29**, 163–169.

De Micco, V., Saurer, M., Aronne, G., Tognetti, R. and Cherubini, P. 2007 Variations of wood anatomy and δ^{13} C within-tree rings of coastal *Pinus pinaster* showing intra-annual density fluctuations. *IAWA J.* **28**, 61–74.

De Micco, V., Battipaglia, G., Brand, W.A., Linke, P., Saurer, M., Aronne, G. and Cherubini, P. 2012 Discrete versus continuous analysis of anatomical and δ^{13} C variability in tree rings with intra-annual density fluctuations. *Trees* **26**, 513–524.

Denne, M.P. 1971 Temperature and tracheid development in *Pinus sylvestris* seedlings. *J. Exp. Bot.* **22**, 362–370.

Denne, M.P. 1974 Effects of light intensity on tracheid dimensions in *Picea sitchensis. Ann. Bot.* **38**, 337–345.

Deslauriers, A., Morin, H. and Begun, Y. 2003 Cellular phenology of annual ring formation of *Abies balsamea* in the Quebec boreal forest (Canada). *Can. J. For. Res.* **33**, 190–200.

Deslauriers, A., Giovannelli, A., Rossi, S., Castro, G., Fragnelli, G. and Traversi, L. 2009 Intra-annual cambial activity and carbon availability in stem poplar. *Tree Physiol.* **29**, 1223–1235.

Dodd, R.S. and Fox, P. 1990 Kinetics of tracheid differentiation in Douglas-fir. *Ann. Bot.* **65**, 649–657.

Domec, J-C. and Gartner, B.L. 2002 How do water transport and water storage differ in coniferous earlywood and latewood. *J. Exp. Bot.* **53**, 2369–2379.

Dufour, B. and Morin, H. 2010 Tracheid production phenology of *Picea mariana* and its relationship with climatic fluctuations and bud development using multivariate analysis. *Tree Physiol.* **30**, 853–865.

Fonti, P., von Arx, G., Garcia-Gonzalez, I., Eilmann, B., Sass-Klaassen, U., Gartner, H. and Eckstein, D. 2010 Studying global change through investigation of the plastic response of xylem anatomy in tree rings. *New Phytol.* **185**, 42–53.

Frank, D. and Esper, J. 2005 Characterization and climate response patterns of a high-elevation, multi-species tree-ring network in the European Alps. *Dendrochronologia* **22**, 107–121.

Fritts, H.C. 2001 Tree rings and climate. 2nd Edn. Blackburn Press.

Holmes, R.L. 1983 Computer-assisted quality control in tree-ring dating and measurement. *Tree-Ring Bull.* **43**, 69–75.

Hölttä, T., Mäkinen, H., Nöjd, P., Mäkelä, A. and Nikinmaa, E. 2010 A physiological model of softwood cambial growth. *Tree Physiol.* **30**, 1235–1252.

Huang, J., Tardif, J.C., Bergeron, Y., Denneler, B., Berninger, F. and Girardin, P. 2010 Radial growth response of four dominant boreal tree species to climate along a latitudinal gradient in the eastern Canadian boreal forest. *Glob. Change Biol.* **16**, 711–731.

IPCC. 2007 Climate change 2007: synthesis report. Contribution of working groups I, II and III to the fourth assessment report of the intergovernmental panel on climate change. IPCC.

Körner, C. 2003 Carbon limitation in trees. J. Ecol. 91, 4–17.

Larson, P.R. 1994 The Vascular Cambium, Development and Structure. Springer, p. 725.

Lupi, C., Morin, H., Deslauriers, A. and Rossi, S. 2010 Xylem phenology and wood production: resolving the chicken-or-egg dilemma. *Plant Cell Environ.* **33**, 1721–1730.

Mäkinen, H., Nöjd, P., Kahle, H.-P., Neumann, U., Tveite, B., Mielikäinen, K., Röhle, H. and Spiecker, H. 2002 Radial growth of Norway spruce (*Picea abies* (L.) Karst.) across latitudinal and altitudinal gradients in central and northern Europe. *For. Ecol. Manag.* **171**, 243–259.

Miyamoto, Y., Griesbauer, H.P. and Green, D.S. 2010 Growth responses of three coexisting conifer species to climate across wide geographic and climate ranges in Yukon and British Columbia. *For. Ecol. Manag.* **259**, 514–523.

Mutke, S., Gordo, J. and Gil, L. 2005 Cone yield characterization of a stone pine (*Pinus pinea* L.) clone bank. *Silvae Genet* **54**, 189–197.

Nguyen-Queyrens, A., Costa, P., Loustau, D. and Plomion, C. 2002 Osmotic adjustment in *Pinus pinaster* cuttings in response to a soil drying cycle. *Ann. For. Sci.* **59**, 795–799.

Novak, K., de Luís, M., Raventós, J. and Čufar, K. 2013 Climatic signals in tree-ring widths and wood structure of *Pinus halepensis* in contrasted environmental conditions. *Trees* **27**, 927–936.

Oribe, Y., Funada, R. and Kubo, T. 2003 Relationships between cambial activity, cell differentiation and the localization of starch in storage tissues around the cambium in locally heated stems of *Abies sachalinensis* (Schmidt) Masters. *Trees* **17**, 185–192.

Osborn, T.J., Briffa, K.R. and Jones, P.D. 1997 Adjusting variance for sample-size in tree-ring chronologies and other regional mean time series. *Dendrochronologia* **15**, 89–99.

Perdiguero, P., Barbero, M.C., Cervera, M.T., Collada, C. and Soto, A. 2013 Molecular response to water stress in two contrasting Mediterranean pines (*Pinus pinaster* and *Pinus pinea*). *Plant Physiol Biochem* **67**, 199–208. Polak, T., Rock, B.N., Campbell, P.E., Soukupova, J., Solcova, B., Zvara, K. and Albrechtova, J. 2006 Shoot growth processes assessed by bud development types, reflect Norway spruce vitality and sink prioritization. *For. Ecol. Manag.* **225**, 337–348.

Ramos, A.M., Trigo, R.M. and Santo, F.E. 2011 Evolution of extreme temperatures over Portugal: recent changes and future scenarios. *Climate Res.* **48**, 177–192.

Rathgeber, C., Decoux, V. and Leban, J.M. 2006 Linking intra-tree-ring wood density variations and tracheid anatomical characteristics in Douglas fir (*Pseudotsuga menziesii* (Mirb) Franco). *Ann. For. Sci.* **63**, 699–706.

Rigling, A., Waldner, P.O., Forster, T., Bröker, O.U. and Pouttu, A. 2001 Ecological interpretation of tree-ring width and intra-annual density fluctuations in *Pinus sylvestris* on dry sites in the central Alps and Siberia. *Can. J. For. Res.* **31**, 18–31.

Rigling, A., Bräker, O.U., Schneiter, G. and Schweingruber, F. 2002 Intra-annual density parameters indicating differences in drought stress *Pinus sylvestris* forests within the Erico-Pinion in the Valais (Switzerland). *Plant Ecol.* **163**, 105–121.

Rinn, F. 2003 TSAP-Win – Time Series Analysis and Presentation: Dendrochronology and Related Application. Frank Rinn.

Rossi, S., Morin, H. and Deslauriers, A. 2012 Causes and correlations in cambium phenology: towards an integrated framework of xylogenesis. *J. Exp. Bot.* **63**, 2117–2126.

Rozas, V., García-González, I. and Zas, R. 2011 Climatic control of intra-annual wood density fluctuations of *Pinus pinaster* in NW Spain. *Trees* **25**, 443–453.

Rozenberg, P., Van Loo, J., Hannrup, B. and Grabner, M. 2002 Clonal variation of wood density record of cambium reaction to water deficit in *Picea abies* (L.) Karst. *Ann. For. Sci.* **59**, 533–540.

Stokes, M.A. and Smiley, T.L. 1996 An Introduction to Tree-ring Dating. The University of Arizona Press.

Tyree, M.T. and Ewers, F.W. 1991 The hydraulic architecture of trees and other woody plants. *New Phytol.* **119**, 345–360.

Uggla, C., Magel, E., Moritz, T. and Sundberg, B. 2001 Function and dynamics of auxin and carbohydrates during earlywood/latewood transition in Scots Pine. *Plant Physiol.* **125**, 2029–2039.

Vaganov, E.A., Hughes, M.K. and Shashkin, A.V. 2006 Growth Dynamics of Conifer Tree Rings. Images of the Past and Future Environments. Springer, p. 362.

Vendramin, G.G., Fady, B., González-Martínez, S.C., Hu, F.S., Scotti, I., Sebastiani, F., Soto, A. and Petit, R.J. 2008 Genetically depauperate but widespread: the case of an emblematic Mediterranean pine. *Evolution* **62**, 680–688.

Vieira, J., Campelo, F. and Nabais, C. 2010 Intra-annual density fluctuations of *Pinus pinaster* are a record of climatic changes in the western Mediterranean region. *Can. J. For. Res.* **40**, 1567–1575.

Vieira, J., Rossi, S., Campelo, F., Freitas, H. and Nabais, C. 2013 Seasonal and daily cycles of stem radial variation of *Pinus pinaster* in a drought-prone environment. *Agri. For. Meteorol.* **180**, 173–181.

Villar-Salvador, P., Castro-Díez, P., Pérez-Rontomé, C. and Montserrat-Martí, G. 1997 Stem xylem features in three *Quercus* (Fagaceae) species along a climatic gradient in NE Spain. *Trees* **12**, 90–96.

Wigley, T.M.L., Briffa, K.R. and Jones, P.D. 1984 On the average value of correlated time series, with applications in dendroclimatology and hydrometeorology. *J. Clim. Appl. Met.* **23**, 201–213.

Wimmer, R. 2002 Wood anatomical features in tree-rings as indicators of environmental change. *Dendrochronologia* **20**, 21–36.

Wimmer, R., Strumia, G. and Holawe, F. 2000 Use of false rings in Austrian pine to reconstruct early growing season precipitation. *Can. J. For. Res.* **30**, 1691–1697.